




Keyboard and Heatsink










O

### Hard Drive




## Top Case






# Trackpad






Backup Battery





Speaker



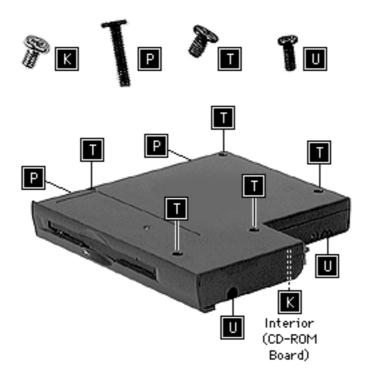


**CD-ROM** Drive Assembly






Floppy Drive Assembly





## Microprocessor Daughterboard



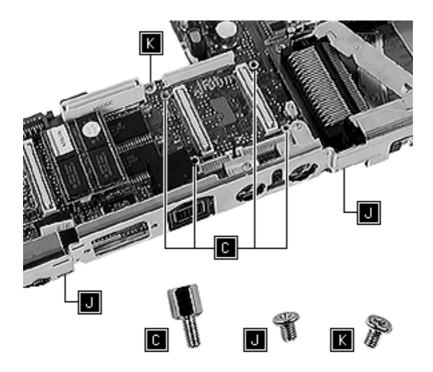









## Logic Board





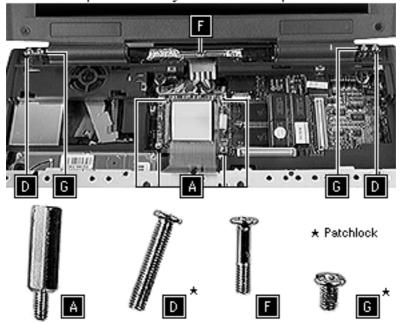
PCMCIA Eject Mechanism





#### Display Assembly

<u>Note</u>: Top 2 "A" screws may have already been removed in the microprocessor daughterboard take-apart.






## Bezel





#### 15

# Display



\* Patchlock



## Clutch Assembly

